

# Open Data Monthly Report

January 2025





### **Highlights & Useful Links**

### **January Highlights**

- In January, we saw a continuation of the trend of increased activity into our Open Data team, receiving 26 bespoke Open Data Requests in the month, against a 12 month average of 15.
- 20 of these were **successfully completed** in January, with an average resolution time of 5 days, and 6 remain under development in conjunction with requestors.
- We **concluded** our Open Data Survey, with a marked increase in the number of responses received. Responses are being reviewed and our action plan will be **published** in the next few weeks.
- We published the first phase of our Aggregated Smart Meter Data on our Open Data Portal – which provides data from the Wirral District within our SPM Licence area.
- We enabled the "**re-use" function** on our Open Data Portal, which enables our data users to showcase the value which they get from using our data sets and we will be working with our stakeholders to **share insights and ideas** on how to get the most from our data.

### **Planned Developments**

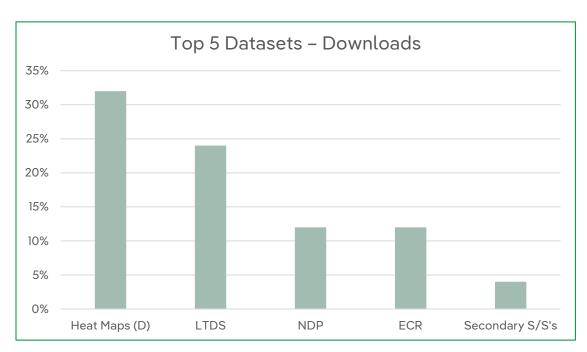
- Annual refresh of DFES datasets (Feb '25).
- Launch of feature page for Network Development Plan (Q1'25).
- Publication of the next in the series of videos outlining how to get the most from some of our most used data sets (Q1'25).
- Publication of survey findings and agreed actions (Mar '25).
- Publication of Aggregated Smart Meter Data (Phase 2) (Mar '25).
- Publication of our '*Data Roadmap*', upcoming datasets to be hosted on our Portal (Mar '25).

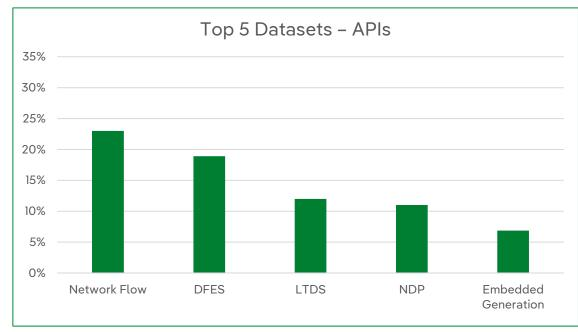
#### **Useful Links**

- Mailbox: opendata@spenergynetworks.co.uk
- Open Data Portal: <u>Home SPENOpenDataPortal</u>
- Video: <u>Data & Information Sharing SP Energy Networks</u>
- Data Request Form: <u>Data Request Form</u>
- General Open Data Portal Feedback: <u>Feedback</u>
- **Data Triage Documentation:** Risk Assessments



## Open Data Portal – 12 Month Trends





Registered Users

2018

Prior Month – 1892

Dataset APIs

541k

Prior Month – 492k

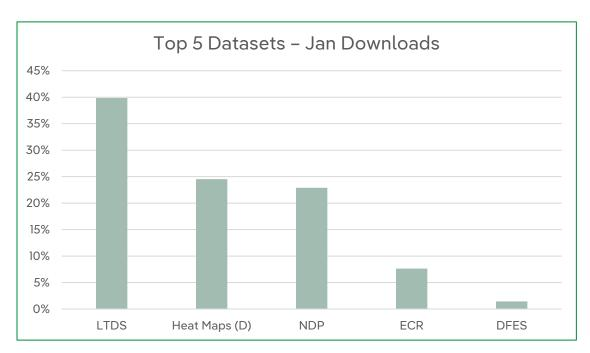
Downloads

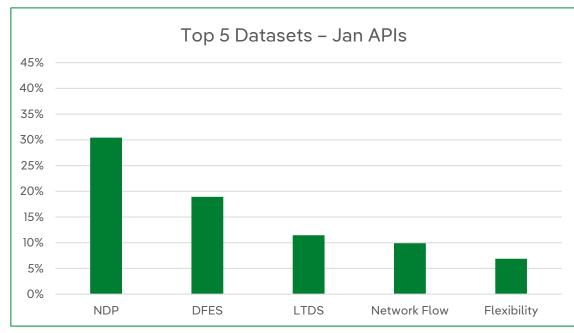
44k

Prior Month – 23k



## Open Data Portal – Jan' 2025 Stats





Jan Registered Users

126

Prior Month – 130

Jan Dataset APIs

75k

Prior Month – 57k

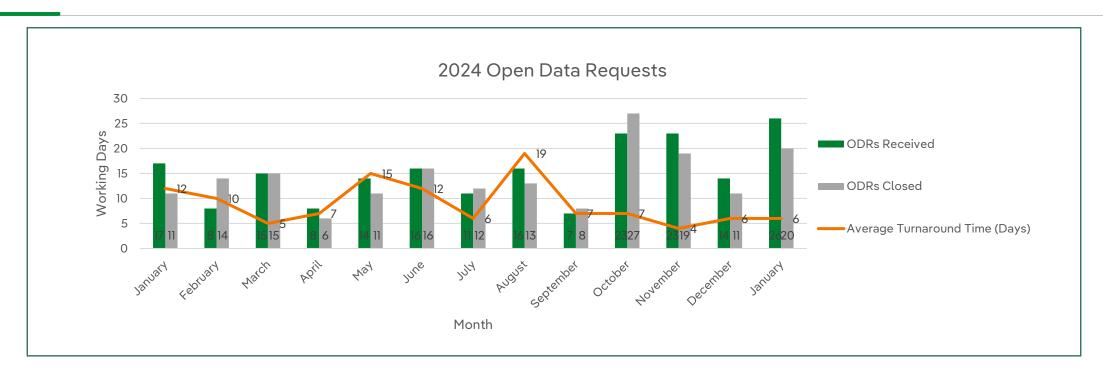
Jan Downloads

6k

Prior Month – 5k



### Open Data Requests – Stats and Trends



Jan Data Requests 26 Jan Turnaround Time (Days)

5

Average Monthly Data Requests

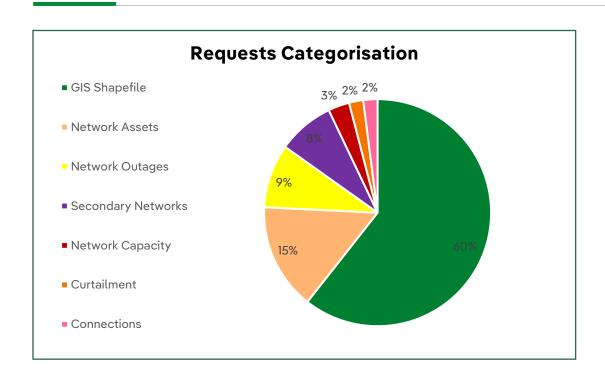
15

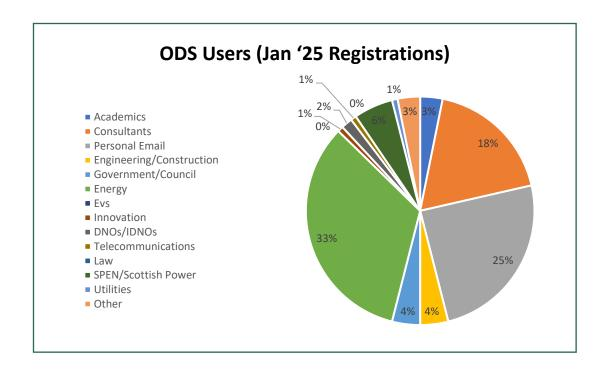
Average Turnaround Time (Days)

10



# **Open Data Stats - Insights**





Overall Data Requests
Received
476

Overall Data Requests
Concluded
466

Live data requests in progress

